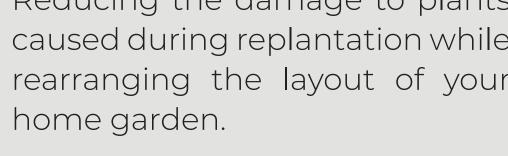


## Brief

REPLANTATION

Reducing the damage to plants caused during replantation while rearranging the layout of your





1. Flip the pot upside down. Pull the plant out with the soil.



2. Remove the plant from the pot by grabbing the base of the plant.





NOTE BOUT


-PPLANTER

POLL-DOWN

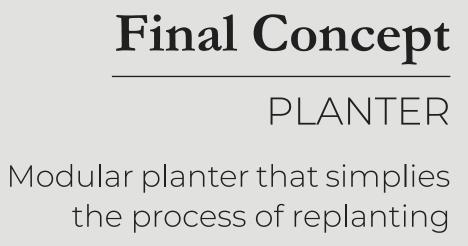
ADD UNITS ADD UNITS ADD UNITS TIME

hole for replanting. hole.





Problem Scenario






**Details** 




Net to put the plant in. Holes for draining the excess water Grooves for attaching the net



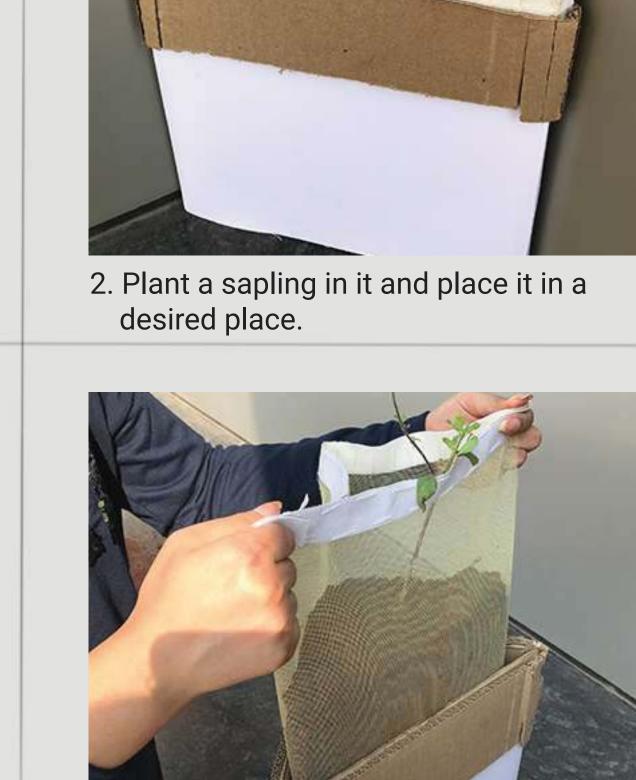


BLOOM Simplifying the process of replanting



from the corners

3. For replanting again, remove the elastic



4. Pull out the net and replant it with the net.

